
| General information about company  |                       |
|--|-----------------------|
| Scrip code   | 524394                |
| NSE Symbol   | VIMTALABS             |
| MSEI Symbol  | NOTLISTED             |
| ISIN   | INE579C01029          |
| Name of the company  | Vimta Labs Limited    |
| Whether company is SME   | No                    |
| Class of Security  | Equity Shares         |
| Type of report   | Quarterly             |
| Quarter Ended / Half year ended/Date of Report (For Prelisting / Allotment)                | 30-06-2023            |
| Date of allotment / extinguishment (in case Capital Restructuring selected) / Listing Date |                       |
| Shareholding pattern filed under   | Regulation 31 (1) (b) |
| Whether the listed entity is Public Sector Undertaking (PSU)?                              | No                    |

|            | Dec  | laration |                                |                       |       |
|------------|--|----------|--------------------------------|-----------------------|-------|
| Sr.<br>No. | Particular   | Yes/No   | Promoter and Promoter<br>Group | Public<br>shareholder | Non I |
| 1          | Whether the Listed Entity has issued any partly paid up shares?                        | No       | No                             | No                    | No    |
| 2          | Whether the Listed Entity has issued any Convertible Securities ?                      | No       | No                             | No                    | No    |
| 3          | Whether the Listed Entity has issued any Warrants ?                                    | No       | No                             | No                    | No    |
| 4          | Whether the Listed Entity has any shares against which depository receipts are issued? | No       | No                             | No                    | No    |
| 5          | Whether the Listed Entity has any shares in locked-in?                                 | No       | No                             | No                    | No    |
| 6          | Whether any shares held by promoters are pledge or otherwise encumbered?               | No       | No                             |                       |       |
| 7          | Whether company has equity shares with differential voting rights?                     | No       | No                             | No                    | No    |
| 8          | Whether the listed entity has any significant beneficial owner?                        | Yes      |                                |                       |       |



| Table VI - Statement showing foreign ownership limits |                     |                |  |  |  |  |  |  |  |
|---|---------------------|----------------|--|--|--|--|--|--|--|
| Particular  | Approved limits (%) | Limits utilize |  |  |  |  |  |  |  |
| As on shareholding date                               | 100                 | 3.29           |  |  |  |  |  |  |  |
| As on the end of previous 1st quarter                 | 100                 | 2.78           |  |  |  |  |  |  |  |
| As on the end of previous 2nd quarter                 | 100                 | 2.84           |  |  |  |  |  |  |  |
| As on the end of previous 3rd quarter                 | 100                 | 1.06           |  |  |  |  |  |  |  |
| As on the end of previous 4th quarter                 | 100                 | 0.84           |  |  |  |  |  |  |  |



|              |                                      |              | Table                    | I - Summa          | nry Statement            | holding of s                     | pecified securities                      |  |               |          |                 |  |
|--------------|--------------------------------------|--------------|--------------------------|--------------------|--------------------------|----------------------------------|--|--|---------------|----------|-----------------|--|
|              | Category of                          | Nos. Of      | No. of fully             | No. Of<br>Partly   | No. Of shares            | shares held I total no of shares |  | Number of Voting Rights held<br>class of securities (IX) |               |          | in each         |  |
| Category (I) | shareholder                          | shareholders | paid up<br>equity shares | paid-up<br>equity  | underlying<br>Depository | (VII) =                          | (calculated as per                       | No of Voti   | ng (XIV       | ) Rights | Total as a      |  |
| (1)          | (II)                                 | (III)        | held (IV)                | shares<br>held (V) | Receipts (VI)            | (IV)+(V)+<br>(VI)                | SCRR, 1957) (VIII) As<br>a % of (A+B+C2) | Class eg:<br>X   | Class<br>eg:y | Total    | % of<br>(A+B+C) |  |
| (A)          | Promoter &<br>Promoter<br>Group      | 12           | 8241468                  |                    |                          | 8241468                          | 37.23                                    | 8241468  |               | 8241468  | 37.23           |  |
| (B)          | Public                               | 17427        | 13897081                 |                    |                          | 13897081                         | 62.77                                    | 13897081   |               | 13897081 | 62.77           |  |
| (C)          | Non<br>Promoter-<br>Non Public       |              |                          |                    |                          |                                  |  |  |               |          |                 |  |
| (C1)         | Shares<br>underlying<br>DRs          |              |                          |                    |                          |                                  |  |  |               |          |                 |  |
| (C2)         | Shares held<br>by Employee<br>Trusts |              |                          |                    |                          |                                  |  |  |               |          |                 |  |
|              | Total                                | 17439        | 22138549                 |                    |                          | 22138549                         | 100                                      | 22138549   |               | 22138549 | 100             |  |

|          |   |   | Table                           | I - Summary  | Statement hol  | ding       | of speci                                       | ified                | securiti                                    | es                                    |                              |                          |                           |
|----------|---|---|---------------------------------|--|--|------------|--|----------------------|---|---------------------------------------|------------------------------|--------------------------|---------------------------|
| Category | Category of shareholder                 | No. Of<br>Shares<br>Underlying                  | No. of<br>Shares<br>Underlying  | No. Of<br>Shares<br>Underlying<br>Outstanding<br>convertible | Shareholding ,<br>as a %<br>assuming full<br>conversion of<br>convertible<br>securities ( as a | Loc        | nber of<br>ked in<br>es (XII)                  | Shar<br>pled<br>othe | ged or<br>rwise<br>ımbered                  | Number of<br>equity shares<br>held in | Sub-categorization of shares |                          |                           |
| (I)      | (II)                                    | Outstanding<br>convertible<br>securities<br>(X) | Outstanding<br>Warrants<br>(Xi) | securities and<br>No. Of<br>Warrants (Xi)<br>(a)             | percentage of<br>diluted share<br>capital) (XI)=<br>(VII)+(X) As a<br>% of<br>(A+B+C2)         | No.<br>(a) | As a<br>% of<br>total<br>Shares<br>held<br>(b) | No.<br>(a)           | As a %<br>of total<br>Shares<br>held<br>(b) | dematerialized<br>form (XIV)          | Sub-<br>category<br>(i)      | Sub-<br>category<br>(ii) | Sub-<br>category<br>(iii) |
| (A)      | Promoter &<br>Promoter<br>Group         |   |                                 |  | 37.23  |            |  |                      |   | 8241468                               |                              |                          |                           |
| (B)      | Public                                  |   |                                 |  | 62.77  |            |  |                      |   | 13693902                              | 0                            | 0                        | 0                         |
| (C)      | Non<br>Promoter-<br>Non Public          |   |                                 |  |  |            |  |                      |   |                                       |                              |                          |                           |
| (C1)     | Shares<br>underlying<br>DRs             |   |                                 |  |  |            |  |                      |   |                                       |                              |                          |                           |
| (C2)     | Shares held<br>by<br>Employee<br>Trusts |   |                                 |  |  |            |  |                      |   |                                       |                              |                          |                           |
|          | Total                                   |   |                                 |  | 100  |            |  |                      |   | 21935370                              | 0                            | 0                        | 0                         |

|   | Table II  | - Statement          | showing sh          | areholdi           | ng pattern o             | f the Prom             | oter and Promote                                   | er Group  |               |          |                           |  |
|---|---|----------------------|---------------------|--------------------|--------------------------|------------------------|--|---|---------------|----------|---------------------------|--|
|   |   |                      | No. of fully        | No. Of<br>Partly   | No. Of shares            | Total nos.             | Shareholding as a % of total no. of                | Number of Voting Rights held in each class of securities (IX) |               |          |                           |  |
| Sr.   | Category & Name of the Shareholders (I)                                       | Nos. Of shareholders | paid up<br>equity   | paid-up<br>equity  | underlying<br>Depository | shares held<br>(VII) = | shares (calculated                                 | No of Voti  | ng (XIV       | ) Rights | Total as<br>a % of        |  |
|   | the shareholders (1)  | (III)                | shares held<br>(IV) | shares<br>held (V) | Receipts (VI)            | (IV)+(V)+<br>(VI)      | as per SCRR,<br>1957) (VIII) As a<br>% of (A+B+C2) | Class eg:<br>X  | Class<br>eg:y | Total    | Total<br>Voting<br>rights |  |
| А   | Table II - Statement sh   | owing sharehol       | ding pattern of     | f the Promo        | oter and Promote         | er Group               |  |   |               |          |                           |  |
| (1)   | Indian  |                      |                     |                    |                          |                        |  |   |               |          |                           |  |
| (a)   | Individuals/Hindu<br>undivided Family   | 11                   | 7651468             |                    |                          | 7651468                | 34.56  | 7651468   |               | 7651468  | 34.56                     |  |
| (d)   | Any Other (specify)   | 1                    | 590000              |                    |                          | 590000                 | 2.67   | 590000  |               | 590000   | 2.67                      |  |
| Sub-Total (A)(1)  |   | 12                   | 8241468             |                    |                          | 8241468                | 37.23  | 8241468   |               | 8241468  | 37.23                     |  |
| (2)   | Foreign   |                      |                     |                    |                          |                        | •  |   |               |          |                           |  |
| Total<br>Shareholding of<br>Promoter and<br>Promoter Group<br>(A)=(A)<br>(1)+(A)(2) |   | 12                   | 8241468             |                    |                          | 8241468                | 37.23  | 8241468   |               | 8241468  | 37.23                     |  |
| В   | Table III - Statement s   | howing shareho       | lding pattern c     | of the Publi       | c shareholder            | ·                      | · ·  | ·   |               | ·        |                           |  |
| (1)   | Institutions (Domestic)   | )                    |                     |                    |                          |                        |  |   |               |          |                           |  |
| (a)   | Mutual Funds  | 2                    | 326924              |                    |                          | 326924                 | 1.48   | 326924  |               | 326924   | 1.48                      |  |
| (c)   | Alternate Investment<br>Funds   | 2                    | 145601              |                    |                          | 145601                 | 0.66   | 145601  |               | 145601   | 0.66                      |  |
| Sub-Total (B)(1)  |   | 4                    | 472525              |                    |                          | 472525                 | 2.13   | 472525  |               | 472525   | 2.13                      |  |
| (2)   | Institutions (Foreign)  |                      |                     |                    |                          |                        |  |   |               |          |                           |  |
| (e)   | Foreign Portfolio<br>Investors Category II                                    | 13                   | 601609              |                    |                          | 601609                 | 2.72   | 601609  |               | 601609   | 2.72                      |  |
| Sub-Total (B)(2)  |   | 13                   | 601609              |                    |                          | 601609                 | 2.72   | 601609  |               | 601609   | 2.72                      |  |
| (3)   | Central Government /  | State Governme       | ent(s)              |                    |                          |                        |  |   |               |          |                           |  |
| (4)   | Non-institutions  |                      |                     |                    |                          |                        |  |   |               |          |                           |  |
| (f)   | Investor Education<br>and Protection Fund<br>(IEPF)                           | 1                    | 189102              |                    |                          | 189102                 | 0.85   | 189102  |               | 189102   | 0.85                      |  |
| (g)   | Resident Individuals<br>holding nominal<br>share capital up to Rs.<br>2 lakhs | 16817                | 5215971             |                    |                          | 5215971                | 23.56  | 5215971   |               | 5215971  | 23.56                     |  |

| (h)   | Resident Individuals<br>holding nominal<br>share capital in<br>excess of Rs. 2 lakhs | 2              | 229501          |                         | 229501         | 1.04  | 229501   | 229501   | 1.04  |
|---|--|----------------|-----------------|-------------------------|----------------|-------|----------|----------|-------|
| (i)   | Non Resident Indians<br>(NRIs)   | 308            | 224864          |                         | 224864         | 1.02  | 224864   | 224864   | 1.02  |
| (1)   | Bodies Corporate   | 131            | 6776956         |                         | 6776956        | 30.61 | 6776956  | 6776956  | 30.61 |
| (m)   | Any Other (specify)  | 151            | 186553          |                         | 186553         | 0.84  | 186553   | 186553   | 0.84  |
| Sub-Total (B)(4)  |  | 17410          | 12822947        |                         | 12822947       | 57.92 | 12822947 | 12822947 | 57.92 |
| Total Public<br>Shareholding<br>(B)=(B)(1)+(B)<br>(2)+(B)<br>(3)+(B)(4) |  | 17427          | 13897081        |                         | 13897081       | 62.77 | 13897081 | 13897081 | 62.77 |
| С   | Table IV - Statement sl  | howing shareho | lding pattern o | f the Non Promoter- Nor | Public shareho | lder  |          |          |       |
| Total ( A+B+C2 )  |  | 17439          | 22138549        |                         | 22138549       | 100   | 22138549 | 22138549 | 100   |
| Total (A+B+C)   |  | 17439          | 22138549        |                         | 22138549       | 100   | 22138549 | 22138549 | 100   |

|   |   |  |   | Shareholding, as   |            |   |            | ber of                                   |                                       |                         |                     |
|---|---|--|---|--|------------|---|------------|--|---------------------------------------|-------------------------|---------------------|
| Sr.   | No. Of<br>Shares<br>Underlying<br>Outstanding | No. of Shares<br>Underlying<br>Outstanding | No. Of Shares<br>Underlying<br>Outstanding<br>convertible<br>securities and | a % assuming full<br>conversion of<br>convertible<br>securities ( as a |            | nber of<br>ked in<br>es (XII)               | othe       | ged or<br>rwise<br>mbered                | Number of<br>equity shares<br>held in | Sub-categor             |                     |
|   | convertible<br>securities (X)                 | Warrants<br>(Xi)                           | No. Of<br>Warrants (Xi)<br>(a)  | diluted share<br>capital) (XI)=<br>(VII)+(X) As a %<br>of (A+B+C2)     | No.<br>(a) | As a %<br>of total<br>Shares<br>held<br>(b) | No.<br>(a) | As a %<br>of total<br>Shares<br>held (b) | dematerialized<br>form (XIV)          | Sub-<br>category<br>(i) | Sub<br>cate<br>(ii) |
| А   | Table II - State                              | ement showing s                            | hareholding patt  | ern of the Promoter  | and P      | romoter (                                   | Broup      |  |                                       |                         |                     |
| (1)   | Indian  |  |   |  |            |   |            |  |                                       |                         |                     |
| (a)   |   |  |   | 34.56  |            |   |            |  | 7651468                               |                         |                     |
| (d)   |   |  |   | 2.67   |            |   |            |  | 590000                                |                         |                     |
| Sub-Total<br>(A)(1)   |   |  |   | 37.23  |            |   |            |  | 8241468                               |                         |                     |
| (2)   | Foreign                                       |  |   |  |            |   |            |  | ·                                     |                         |                     |
| Total<br>Shareholding<br>of Promoter<br>and Promoter<br>Group (A)=(A)<br>(1)+(A)(2) |   |  |   | 37.23  |            |   |            |  | 8241468                               |                         |                     |
| В   | Table III - Stat                              | ement showing                              | shareholding pat  | tern of the Public sh  | areho      | lder  |            | •  |                                       |                         |                     |
| (1)   | Institutions (D                               | omestic)                                   |   |  |            |   |            |  |                                       |                         |                     |
| (a)   |   |  |   | 1.48   |            |   |            |  | 326924                                | 0                       | 0                   |
| (c)   |   |  |   | 0.66   |            |   |            |  | 145601                                | 0                       | 0                   |
| Sub-Total<br>(B)(1)   |   |  |   | 2.13   |            |   |            |  | 472525                                | 0                       | 0                   |
| (2)   | Institutions (Fe                              | oreign)                                    |   |  | -          |   |            |  |                                       |                         |                     |
| (e)   |   |  |   | 2.72   |            |   |            |  | 601609                                | 0                       | 0                   |
| Sub-Total<br>(B)(2)   |   |  |   | 2.72   |            |   |            |  | 601609                                | 0                       | 0                   |
| (3)   | Central Govern                                | nment / State Go                           | overnment(s)  |  |            |   |            |  |                                       |                         |                     |
| (4)   | Non-institution                               | ns   |   |  |            |   |            |  |                                       |                         |                     |
| (f)   |   |  |   | 0.85   |            |   |            |  | 189102                                | 0                       | 0                   |
| (g)   |   |  |   | 23.56  |            |   |            |  | 5019792                               | 0                       | 0                   |

| ization o            | of shares                 |
|----------------------|---------------------------|
| ub-<br>ategory<br>i) | Sub-<br>category<br>(iii) |
|                      |                           |
|                      |                           |
|                      |                           |
|                      |                           |
|                      |                           |
|                      |                           |
|                      | 0                         |
|                      | 0                         |
|                      | 0                         |
|                      |                           |
|                      | 0                         |
|                      | 0                         |
|                      |                           |
|                      | 0                         |
|                      | 0                         |
|                      |                           |

| (h)   |                  |               |                  | 1.04                 |        |         |         |           | 229501   | 0 | 0 | 0 |
|---|------------------|---------------|------------------|----------------------|--------|---------|---------|-----------|----------|---|---|---|
| (i)   |                  |               |                  | 1.02                 |        |         |         |           | 224864   | 0 | 0 | 0 |
| (1)   |                  |               |                  | 30.61                |        |         |         |           | 6769956  | 0 | 0 | 0 |
| (m)   |                  |               |                  | 0.84                 |        |         |         |           | 186553   | 0 | 0 | 0 |
| Sub-Total<br>(B)(4)   |                  |               |                  | 57.92                |        |         |         |           | 12619768 | 0 | 0 | 0 |
| Total Public<br>Shareholding<br>(B)=(B)<br>(1)+(B)(2)+(B)<br>(3)+(B)(4) |                  |               |                  | 62.77                |        |         |         |           | 13693902 | 0 | 0 | 0 |
| С   | Table IV - State | ement showing | shareholding pat | tern of the Non Pron | noter- | Non Pub | lic sha | areholder |          |   |   |   |
| Total (<br>A+B+C2)  |                  |               |                  | 100                  |        |         |         |           | 21935370 |   |   |   |
| Total (A+B+C<br>)   |                  |               |                  | 100                  |        |         |         |           | 21935370 |   |   |   |

|  |                                  |                         | Individuals/Hindu                  | undivided Family    |                       |                     |                 |
|--|----------------------------------|-------------------------|------------------------------------|---------------------|-----------------------|---------------------|-----------------|
| Searial No.  | 1                                | 2                       | 3                                  | 4                   | 5                     | 6                   | 7               |
| Name of the<br>Shareholders (I)  | SIVALINGA<br>PRASAD<br>VASIREDDI | VANGAL<br>HARRIMAN      | VASIREDDI<br>VEERABHADRA<br>PRASAD | HARITA<br>VASIREDDI | PRAVEENA<br>VASIREDDI | SUJANI<br>VASIREDDI | SII<br>CH<br>VU |
| PAN (II)   | ABHPV1121F                       | AAAPH4962Q              | ABHPV1123H                         | ABVPV2638P          | ADOPV6241K            | ADWPV6239P          | AF              |
| No. of fully paid<br>up equity shares<br>held (IV)   | 3598525                          | 1777893                 | 1463515                            | 167964              | 122535                | 122542              | 11.             |
| No. Of Partly paid-<br>up equity shares<br>held (V)  |                                  |                         |                                    |                     |                       |                     |                 |
| No. Of shares<br>underlying<br>Depository<br>Receipts (VI)   |                                  |                         |                                    |                     |                       |                     |                 |
| Total nos. shares<br>held (VII) =<br>(IV)+(V)+ (VI)  | 3598525                          | 1777893                 | 1463515                            | 167964              | 122535                | 122542              | 11.             |
| Shareholding as a<br>% of total no. of<br>shares (calculated<br>as per SCRR,<br>1957) (VIII) As a<br>% of (A+B+C2) | 16.25                            | 8.03                    | 6.61                               | 0.76                | 0.55                  | 0.55                | 0.5             |
| Number of Voting   | Rights held in each c            | elass of securities (I) | X)                                 | I                   |                       |                     |                 |
| Class eg:X   | 3598525                          | 1777893                 | 1463515                            | 167964              | 122535                | 122542              | 11.             |
| Class eg:y   |                                  |                         |                                    |                     |                       |                     |                 |
| Total  | 3598525                          | 1777893                 | 1463515                            | 167964              | 122535                | 122542              | 11.             |
| Total as a % of<br>Total Voting rights   | 16.25                            | 8.03                    | 6.61                               | 0.76                | 0.55                  | 0.55                | 0.5             |
| No. Of Shares<br>Underlying<br>Outstanding<br>convertible<br>securities (X)  |                                  |                         |                                    |                     |                       |                     |                 |
| No. of Shares<br>Underlying<br>Outstanding<br>Warrants (Xi)  |                                  |                         |                                    |                     |                       |                     |                 |
| No. Of Shares<br>Underlying<br>Outstanding<br>convertible  |                                  |                         |                                    |                     |                       |                     |                 |

| ,                            |
|------------------------------|
| SIREESH<br>CHANDRA<br>/UNGAL |
| ABDPS3533J                   |
| 13055                        |
|                              |
|                              |
|                              |
| 13055                        |
|                              |
| 0.51                         |
|                              |
|                              |
| 13055                        |
| 13055                        |
| 0.51                         |
|                              |
|                              |
|                              |
|                              |
|                              |
|                              |
|                              |
|                              |

| securities and No.<br>Of Warrants (Xi)<br>(a)   |                      |                   |          |                |                |                |     |
|---|----------------------|-------------------|----------|----------------|----------------|----------------|-----|
| Shareholding , as a<br>% assuming full<br>conversion of<br>convertible<br>securities (as a<br>percentage of<br>diluted share<br>capital) (XI)=<br>(VII)+(Xi)(a) As a<br>% of (A+B+C2) | 16.25                | 8.03              | 6.61     | 0.76           | 0.55           | 0.55           | 0.5 |
| Number of Locked  | l in shares (XII)    |                   |          |                |                |                |     |
| No. (a)   |                      |                   |          |                |                |                |     |
| As a % of total<br>Shares held (b)  |                      |                   |          |                |                |                |     |
| Number of Shares  | pledged or otherwise | encumbered (XIII) | •        |                | •              | •              | _   |
| No. (a)   |                      |                   |          |                |                |                |     |
| As a % of total<br>Shares held (b)  |                      |                   |          |                |                |                |     |
| Number of equity<br>shares held in<br>dematerialized<br>form (XIV)  | 3598525              | 1777893           | 1463515  | 167964         | 122535         | 122542         | 11  |
| Reason for not pro  | viding PAN           |                   |          |                |                |                |     |
| Reason for not<br>providing PAN   |                      |                   |          |                |                |                |     |
| Shareholder type  | Promoter             | Promoter          | Promoter | Promoter Group | Promoter Group | Promoter Group | Pr  |




|  |                                 | Individuals/I       | Hindu undivided Famil | y                          |       |
|--|---------------------------------|---------------------|-----------------------|----------------------------|-------|
| Searial No.  | 8                               | 9                   | 10                    | 11                         |       |
| Name of the<br>Shareholders (I)  | SWARNA LATHA<br>VASIREDDI       | SUDHESHNA<br>VUNGAL | VUNGAL<br>RAJESWARI   | RAJYA LAKSHMI<br>VASIREDDI | Click |
| PAN (II)   | ABHPV1119M                      | ACXPV7293H          | AACPR0836P            | AJBPR5715K                 | Total |
| No. of fully paid<br>up equity shares<br>held (IV)   | 101535                          | 100879              | 80725                 | 2300                       | 7651  |
| No. Of Partly paid-<br>up equity shares<br>held (V)  |                                 |                     |                       |                            |       |
| No. Of shares<br>underlying<br>Depository<br>Receipts (VI)   |                                 |                     |                       |                            |       |
| Total nos. shares<br>held (VII) =<br>(IV)+(V)+ (VI)  | 101535                          | 100879              | 80725                 | 2300                       | 7651  |
| Shareholding as a<br>% of total no. of<br>shares (calculated<br>as per SCRR,<br>1957) (VIII) As a<br>% of (A+B+C2) | 0.46                            | 0.46                | 0.36                  | 0.01                       | 34.50 |
| Number of Voting   | Rights held in each class of se | ecurities (IX)      |                       |                            |       |
| Class eg:X   | 101535                          | 100879              | 80725                 | 2300                       | 7651  |
| Class eg:y   |                                 |                     |                       |                            |       |
| Total  | 101535                          | 100879              | 80725                 | 2300                       | 7651  |
| Total as a % of<br>Total Voting rights   | 0.46                            | 0.46                | 0.36                  | 0.01                       | 34.50 |
| No. Of Shares<br>Underlying<br>Outstanding<br>convertible<br>securities (X)  |                                 |                     |                       |                            |       |
| No. of Shares<br>Underlying<br>Outstanding<br>Warrants (Xi)  |                                 |                     |                       |                            |       |
| No. Of Shares<br>Underlying<br>Outstanding<br>convertible<br>securities and No.                                    |                                 |                     |                       |                            |       |

| ck here to go<br>k |
|--------------------|
| al                 |
| 51468              |
|                    |
|                    |
| 51468              |
| 56                 |
| 56                 |
| 1469               |
| 51468              |
| 51468              |
| 56                 |
|                    |
|                    |
|                    |
|                    |
|                    |
|                    |
|                    |


| Of Warrants (Xi)<br>(a)   |                                 |                |                |                |      |
|---|---------------------------------|----------------|----------------|----------------|------|
| Shareholding , as a<br>% assuming full<br>conversion of<br>convertible<br>securities (as a<br>percentage of<br>diluted share<br>capital) (XI)=<br>(VII)+(Xi)(a) As a<br>% of (A+B+C2) | 0.46                            | 0.46           | 0.36           | 0.01           | 34.5 |
| Number of Locked  | d in shares (XII)               |                |                |                |      |
| No. (a)   |                                 |                |                |                |      |
| As a % of total<br>Shares held (b)  |                                 |                |                |                |      |
| Number of Shares  | pledged or otherwise encumbered | d (XIII)       |                | ·              | ·    |
| No. (a)   |                                 |                |                |                |      |
| As a % of total<br>Shares held (b)  |                                 |                |                |                |      |
| Number of equity<br>shares held in<br>dematerialized<br>form (XIV)  | 101535                          | 100879         | 80725          | 2300           | 7651 |
| Reason for not pro  | oviding PAN                     |                |                |                |      |
| Reason for not<br>providing PAN   |                                 |                |                |                |      |
| Shareholder type  | Promoter Group                  | Promoter Group | Promoter Group | Promoter Group |      |



|  | Any Other (specify)                                       |              |
|--|---|--------------|
| Searial No.  | 1   |              |
| Category   | Bodies Corporate  | Click here t |
| Name of the<br>Shareholders (I)  | ANDHRA PRADESH INDUSTRIAL DEVELOPMENT CORPORATION LIMITED |              |
| PAN (II)   | AABCA7395Q  | Total        |
| No. of the<br>Shareholders (I)   | 1   | 1            |
| No. of fully paid<br>up equity shares<br>held (IV)   | 590000  | 590000       |
| No. Of Partly paid-<br>up equity shares<br>held (V)  |   |              |
| No. Of shares<br>underlying<br>Depository<br>Receipts (VI)   |   |              |
| Total nos. shares<br>held (VII) =<br>(IV)+(V)+ (VI)  | 590000  | 590000       |
| Shareholding as a<br>% of total no. of<br>shares (calculated<br>as per SCRR,<br>1957) (VIII) As a<br>% of (A+B+C2) | 2.67  | 2.67         |
| Number of Voting   | Rights held in each class of securities (IX)              |              |
| Class eg: X  | 590000  | 590000       |
| Class eg:y   |   |              |
| Total  | 590000  | 590000       |
| Total as a % of<br>Total Voting rights   | 2.67  | 2.67         |
| No. Of Shares<br>Underlying<br>Outstanding<br>convertible<br>securities (X)  |   |              |
| No. of Shares<br>Underlying<br>Outstanding<br>Warrants (Xi)  |   |              |



| No. Of Shares<br>Underlying<br>Outstanding<br>convertible<br>securities and No.<br>Of Warrants (Xi)<br>(a)  |  |        |
|---|--|--------|
| Shareholding , as a<br>% assuming full<br>conversion of<br>convertible<br>securities (as a<br>percentage of<br>diluted share<br>capital) (XI)=<br>(VII)+(X) As a %<br>of (A+B+C2) | 2.67                                   | 2.67   |
| Number of Locked  | in shares (XII)                        |        |
| No. (a)   |  |        |
| As a % of total<br>Shares held (b)  |  |        |
| Number of Shares  | pledged or otherwise encumbered (XIII) |        |
| No. (a)   |  |        |
| As a % of total<br>Shares held (b)  |  |        |
| Number of equity<br>shares held in<br>dematerialized<br>form (XIV)  | 590000                                 | 590000 |
| Reason for not prov   | viding PAN                             |        |
| Reason for not<br>providing PAN   |  |        |
| Shareholder type  | Promoter                               |        |



|  | Mutual Funds                                 |                       |
|--|--|-----------------------|
| Searial No.  | 1  |                       |
| Name of the<br>Shareholders (I)  | QUANT MUTUAL FUND - QUANT SMALL CAP FUND     | Click here to go back |
| PAN (II)   | AAATE0120D                                   | Total                 |
| No. of fully paid<br>up equity shares<br>held (IV)   | 326854                                       | 326854                |
| No. Of Partly paid-<br>up equity shares<br>held (V)  |  |                       |
| No. Of shares<br>underlying<br>Depository<br>Receipts (VI)   |  |                       |
| Total nos. shares<br>held (VII) =<br>(IV)+(V)+ (VI)  | 326854                                       | 326854                |
| Shareholding as a<br>% of total no. of<br>shares (calculated<br>as per SCRR,<br>1957) (VIII) As a<br>% of (A+B+C2) | 1.48   | 1.48                  |
| Number of Voting   | Rights held in each class of securities (IX) |                       |
| Class eg: X  | 326854                                       | 326854                |
| Class eg:y   |  |                       |
| Total  | 326854                                       | 326854                |
| Total as a % of<br>Total Voting rights   | 1.48   | 1.48                  |
| No. Of Shares<br>Underlying<br>Outstanding<br>convertible<br>securities (X)  |  |                       |
| No. of Shares<br>Underlying<br>Outstanding<br>Warrants (Xi)  |  |                       |
| No. Of Shares<br>Underlying<br>Outstanding<br>convertible<br>securities and No.                                    |  |                       |

| k |   |
|---|---|
|   |   |
|   |   |
|   |   |
|   |   |
|   |   |
|   | _ |
|   |   |
|   |   |
|   |   |
|   | _ |
|   |   |
|   |   |
|   |   |
|   |   |
|   |   |
|   |   |
|   |   |
|   |   |
|   |   |
|   |   |
|   |   |
|   |   |
|   |   |
|   |   |
|   |   |
|   |   |
|   |   |

| Of Warrants (Xi)<br>(a)   |                  |        |
|---|------------------|--------|
| Shareholding , as a<br>% assuming full<br>conversion of<br>convertible<br>securities (as a<br>percentage of<br>diluted share<br>capital) (XI)=<br>(VII)+(X) As a %<br>of (A+B+C2) | 1.48             | 1.48   |
| Number of Locked  | in shares (XII)  |        |
| No. (a)   |                  |        |
| As a % of total<br>Shares held (b)  |                  |        |
| Number of equity<br>shares held in<br>dematerialized<br>form (XIV)  | 326854           | 326854 |
| Reason for not prov   | viding PAN       |        |
| Reason for not providing PAN  |                  |        |
| Sub-categorization  | of shares        |        |
| Shareholding (No.   | of shares) under |        |
| Sub-category (i)  | 0                | 0      |
| Sub-category (ii)   | 0                | 0      |
| Sub-category (iii)  | 0                | 0      |

|  | <br> |
|--|------|
|  |      |
|  |      |
|  |      |

|  | Boo   | lies Corporate                                   |      |
|--|---|--|------|
| Searial No.  | 1   | 2  |      |
| Name of the<br>Shareholders (I)  | EUROFINS ANALYTICAL SERVICES INDIA PVT<br>LTD | LCGC CHROMATOGRAPHY SOLUTIONS PRIVATE<br>LIMITED | Clic |
| PAN (II)   | AACCE1862H                                    | AAACL8122B                                       | Tota |
| No. of fully paid<br>up equity shares<br>held (IV)   | 4403668                                       | 2083175  | 648  |
| No. Of Partly paid-<br>up equity shares<br>held (V)  |   |  |      |
| No. Of shares<br>underlying<br>Depository<br>Receipts (VI)   |   |  |      |
| Total nos. shares<br>held (VII) =<br>(IV)+(V)+ (VI)  | 4403668                                       | 2083175  | 648  |
| Shareholding as a<br>% of total no. of<br>shares (calculated<br>as per SCRR,<br>1957) (VIII) As a<br>% of (A+B+C2) | 19.89   | 9.41   | 29.3 |
| Number of Voting   | Rights held in each class of securities (IX)  |  |      |
| Class eg: X  | 4403668                                       | 2083175  | 648  |
| Class eg:y   |   |  |      |
| Total  | 4403668                                       | 2083175  | 648  |
| Total as a % of<br>Total Voting rights   | 19.89   | 9.41   | 29.3 |
| No. Of Shares<br>Underlying<br>Outstanding<br>convertible<br>securities (X)  |   |  |      |
| No. of Shares<br>Underlying<br>Outstanding<br>Warrants (Xi)  |   |  |      |
| No. Of Shares<br>Underlying<br>Outstanding<br>convertible<br>securities and No.                                    |   |  |      |

| ick here to go<br>ck |
|----------------------|
| tal                  |
| 86843                |
|                      |
|                      |
|                      |
| 86843                |
|                      |
| .3                   |
|                      |
|                      |
| 86843                |
| 86843                |
| .3                   |
|                      |
|                      |
|                      |
|                      |
|                      |
|                      |
|                      |
|                      |

| Of Warrants (Xi)<br>(a)   |                  |         |         |
|---|------------------|---------|---------|
| Shareholding , as a<br>% assuming full<br>conversion of<br>convertible<br>securities (as a<br>percentage of<br>diluted share<br>capital) (XI)=<br>(VII)+(X) As a %<br>of (A+B+C2) | 19.89            | 9.41    | 29.3    |
| Number of Locked  | in shares (XII)  |         |         |
| No. (a)   |                  |         |         |
| As a % of total<br>Shares held (b)  |                  |         |         |
| Number of equity<br>shares held in<br>dematerialized<br>form (XIV)  | 4403668          | 2083175 | 6486843 |
| Reason for not prov   | viding PAN       |         |         |
| Reason for not<br>providing PAN   |                  |         |         |
| Sub-categorization  | of shares        |         |         |
| Shareholding (No.   | of shares) under |         |         |
| Sub-category (i)  | 0                | 0       | 0       |
| Sub-category (ii)   | 0                | 0       | 0       |
| Sub-category (iii)  | 0                | 0       | 0       |

|  | Foreign Portfolio Category II                                  |            |
|--|--|------------|
| Searial No.  | 1  |            |
| Name of the<br>Shareholders (I)  | CASSINI PARTNERS L.P. MANAGED BY HABROK CAPITAL MANAGEMENT LLP | Click here |
| PAN (II)   | AAQFC6636C   | Total      |
| No. of fully paid<br>up equity shares<br>held (IV)   | 244295   | 244295     |
| No. Of Partly paid-<br>up equity shares<br>held (V)  |  |            |
| No. Of shares<br>underlying<br>Depository<br>Receipts (VI)   |  |            |
| Total nos. shares<br>held (VII) =<br>(IV)+(V)+ (VI)  | 244295   | 244295     |
| Shareholding as a<br>% of total no. of<br>shares (calculated<br>as per SCRR,<br>1957) (VIII) As a<br>% of (A+B+C2) | 1.1  | 1.1        |
| Number of Voting   | Rights held in each class of securities (IX)                   |            |
| Class eg: X  | 244295   | 244295     |
| Class eg:y   |  |            |
| Total  | 244295   | 244295     |
| Total as a % of<br>Total Voting rights   | 1.1  | 1.1        |
| No. of Shares<br>Underlying<br>Outstanding<br>Warrants (Xi)  |  |            |
| No. Of Warrants<br>(Xi)  |  |            |
| No. Of Shares<br>Underlying<br>Outstanding<br>convertible<br>securities and No.<br>Of Warrants (Xi)<br>(a)         |  |            |

| e to go back |
|--------------|
|              |
|              |
|              |
|              |
|              |
|              |
|              |
|              |
|              |
|              |
|              |
|              |
|              |
|              |
|              |
|              |
|              |
|              |
|              |
|              |
|              |
|              |

| Shareholding , as a<br>% assuming full<br>conversion of<br>convertible<br>securities (as a<br>percentage of<br>diluted share<br>capital) (XI)=<br>(VII)+(X) As a %<br>of (A+B+C2) | 1.1              | 1.1    |
|---|------------------|--------|
| Number of Locked  | in shares (XII)  |        |
| No. (a)   |                  |        |
| As a % of total<br>Shares held (b)  |                  |        |
| Number of equity<br>shares held in<br>dematerialized<br>form (XIV)  | 244295           | 244295 |
| Reason for not pro-   | viding PAN       |        |
| Reason for not<br>providing PAN   |                  |        |
| Sub-categorization  | of shares        |        |
| Shareholding (No.   | of shares) under |        |
| Sub-category (i)  | 0                | 0      |
| Sub-category (ii)   | 0                | 0      |
| Sub-category (iii)  | 0                | 0      |

| - |
|---|
|   |
| - |
|   |
| - |
|   |
|   |
|   |
|   |
|   |
|   |
|   |
|   |
|   |
|   |
|   |
|   |
|   |
|   |
|   |
|   |
|   |
|   |
|   |
|   |
| 1 |
|   |
| - |
|   |
| ] |
|   |

|  |                              |                 | Any Other | · (specify)          |                     |  |
|--|------------------------------|-----------------|-----------|----------------------|---------------------|--|
| Searial No.  | 1                            | 2               | 3         | 4                    |                     |  |
| Category   | Clearing Members             | HUF             | Trusts    | ESOP or ESOS or ESPS |                     |  |
| Category / More<br>than 1 percentage   | Category                     | Category        | Category  | Category             |                     |  |
| Name of the<br>Shareholders (I)  |                              |                 |           |                      | Click here to go ba |  |
| PAN (II)   |                              |                 |           |                      | Total               |  |
| No. of the<br>Shareholders (I)   | 10                           | 107             | 3         | 31                   | 151                 |  |
| No. of fully paid<br>up equity shares<br>held (IV)105149   |                              | 55257           | 3246      | 22901                | 186553              |  |
| No. Of Partly paid-<br>up equity shares<br>held (V)  |                              |                 |           |                      |                     |  |
| No. Of shares<br>underlying<br>Depository<br>Receipts (VI)   |                              |                 |           |                      |                     |  |
| Total nos. shares<br>held (VII) =<br>(IV)+(V)+ (VI)  | 105149                       | 55257           | 3246      | 22901                | 186553              |  |
| Shareholding as a<br>% of total no. of<br>shares (calculated<br>as per SCRR,<br>1957) (VIII) As a<br>% of (A+B+C2) | 0.47                         | 0.25            | 0.01      | 0.1                  | 0.83                |  |
| Number of Voting   | Rights held in each class of | securities (IX) |           | · ·                  | · · ·               |  |
| Class eg: X  | 105149                       | 55257           | 3246      | 22901                | 186553              |  |
| Class eg:y   |                              |                 |           |                      |                     |  |
| Total  | 105149                       | 55257           | 3246      | 22901                | 186553              |  |
| Total as a % of<br>Total Voting rights   | 0.47                         | 0.25            | 0.01      | 0.1                  | 0.83                |  |
| No. Of Shares<br>Underlying<br>Outstanding<br>convertible<br>securities (X)  |                              |                 |           |                      |                     |  |
| No. of Shares<br>Underlying<br>Outstanding   |                              |                 |           |                      |                     |  |



| Warrants (Xi)   |                              |       |      |       |        |  |  |  |  |
|---|------------------------------|-------|------|-------|--------|--|--|--|--|
| No. Of Shares<br>Underlying<br>Outstanding<br>convertible<br>securities and No.<br>Of Warrants (Xi)<br>(a)  |                              |       |      |       |        |  |  |  |  |
| Shareholding , as a<br>% assuming full<br>conversion of<br>convertible<br>securities (as a<br>percentage of<br>diluted share<br>capital) (XI)=<br>(VII)+(X) As a %<br>of (A+B+C2) | 0.47                         | 0.25  | 0.01 | 0.1   | 0.83   |  |  |  |  |
| Number of Locked  | l in shares (XII)            |       |      |       |        |  |  |  |  |
| No. (a)   |                              |       |      |       |        |  |  |  |  |
| As a % of total<br>Shares held (b)  |                              |       |      |       |        |  |  |  |  |
| Number of equity<br>shares held in<br>dematerialized<br>form (XIV)  | 105149                       | 55257 | 3246 | 22901 | 186553 |  |  |  |  |
| Reason for not pro  | viding PAN                   |       |      |       |        |  |  |  |  |
| Reason for not<br>providing PAN   |                              |       |      |       |        |  |  |  |  |
| Sub-categorization  | Sub-categorization of shares |       |      |       |        |  |  |  |  |
| Shareholding (No. of shares) under  |                              |       |      |       |        |  |  |  |  |
| Sub-category (i)  | 0                            | 0     | 0    | 0     | 0      |  |  |  |  |
| Sub-category (ii)   | 0                            | 0     | 0    | 0     | 0      |  |  |  |  |
| Sub-category (iii)  | 0                            | 0     | 0    | 0     | 0      |  |  |  |  |

| ĺ | 1      |
|---|--------|
|   |        |
|   |        |
|   |        |
|   |        |
|   |        |
|   |        |
|   |        |
|   |        |
|   |        |
|   | 0.83   |
|   |        |
|   |        |
|   |        |
|   |        |
|   |        |
|   |        |
|   |        |
|   |        |
|   | 186553 |
|   |        |
|   |        |
|   |        |
|   |        |
|   |        |
|   |        |
|   |        |
|   | 0      |
|   | 0      |
|   | 0      |
|   |        |

|            |  |     |   |             |   |  | significant   | t benefici                                    | al owners   |   |                       |                  |  |          |  |                                 |
|------------|--|-----|---|-------------|---|--|---|---|-------------|---|-----------------------|------------------|--|----------|--|---------------------------------|
| Sr.<br>No. | Details of the SBO Details of the registered owner |     |   |             |   |  | Details of holding/ exercise of right of the SBO in the reporting company, whether direct or indirect*: |   |             |   | Date of               |                  |  |          |  |                                 |
|            |  |     |   |             | NT-4:1:4  |  |   | Passport                                      |             | NT-4:1:4  | Whether by virtue of: |                  | ue of:   |          |  | creation / acquisition          |
|            |  | PAN | Passport<br>No. in case<br>of a foreign<br>national | Nationality | Nationality<br>(Applicable<br>in case of<br>Any other<br>is selected) | Name   | PAN   | No. in<br>case of<br>a<br>foreign<br>national | Nationality | Nationality<br>(Applicable<br>in case of<br>Any other<br>is selected) | Shares                | Voting<br>rights | Rights on<br>distributable<br>dividend or<br>any other<br>distribution | Exercise | Exercise<br>of<br>significant<br>influence | of<br>significant<br>beneficial |
| 1          | Mr.<br>Giles<br>Martin                             | L   | 13DD88583   | Any other   | French  | EUROFINS<br>ANALYTICAL<br>SERVICES<br>INDIA PVT<br>LTD | AACCE1862H  |   | India       |   | 19.89                 | 19.89            |  | No       | No   | 31-12-2009                      |
|            | ·  | 1   |   |             |   |  |   |   |             | Total:  | 19.89                 | 19.89            | 0  |          |  |                                 |