General information about company	
Scrip code	524394
NSE Symbol	VIMTALABS
MSEI Symbol	NOTLISTED
ISIN	INE579C01029
Name of the company	Vimta Labs Limited
Whether company is SME	No
Class of Security	Equity Shares
Type of report	Quarterly
Quarter Ended / Half year ended/Date of Report (For Prelisting / Allotment)	31-03-2024
Date of allotment / extinguishment (in case Capital Restructuring selected) / Listing Date	
Shareholding pattern filed under	Regulation 31 (1) (b)
Whether the listed entity is Public Sector Undertaking (PSU)?	No

	Declaration											
Sr. No.	Particular	Public shareholder	Non Promoter- Non Public									
1	Whether the Listed Entity has issued any partly paid up shares?	No	No	No	No							
2	Whether the Listed Entity has issued any Convertible Securities ?	No	No	No	No							
3	Whether the Listed Entity has issued any Warrants ?	No	No	No	No							
4	Whether the Listed Entity has any shares against which depository receipts are issued?	No	No	No	No							
5	Whether the Listed Entity has any shares in locked-in?	No	No	No	No							
6	Whether any shares held by promoters are pledge or otherwise encumbered?	No	No									
7	Whether company has equity shares with differential voting rights?	No	No	No	No							
8	Whether the listed entity has any significant beneficial owner?	Yes										

Table VI - Statement showing foreign ownership limits										
Particular	Approved limits (%)	Limits utilized (%)								
As on shareholding date	100	5.73								
As on the end of previous 1st quarter	100	3.5								
As on the end of previous 2nd quarter	100	3.62								
As on the end of previous 3rd quarter	100	3.29								
As on the end of previous 4th quarter	100	2.78								

			Table I	[- Summa	ry Statement	holding of sp	ecified securities				
	Category of	Nos. Of	No. of fully	No. Of Partly	No. Of shares	Total nos.	Shareholding as a % of total no. of shares	Number of of securitie		Rights held	in each class
Category (I)	shareholder	shareholders	paid up equity shares	paid-up equity	underlying Depository	shares held (VII) = (IV)+	(calculated as per	No of Voting (XIV) Rights		Total as a	
 (I) (II) (II) (A) Promoter & Promoter Group (B) Public 	(III)	held (IV)	shares held (V)		(V)+ (VI)	SCRR, 1957) (VIII) As a % of (A+B+C2)	Class eg: X	Class eg:y	Total	% of (A+B+C)	
(A)	Promoter	12	8186468			8186468	36.92	8186468		8186468	36.92
(B)	Public	18538	13984115			13984115	63.08	13984115		13984115	63.08
(C)	Non Promoter- Non Public										
(C1)	Shares underlying DRs										
(C2)	Shares held by Employee Trusts										
	Total	18550	22170583			22170583	100	22170583		22170583	100

	Table I - Summary Statement holding of specified securities													
Category	Category of shareholder	Shares Underlying Outstanding convertible	No. of Shares Underlying	No. Of Shares Underlying Outstanding convertible	Shareholding , as a % assuming full conversion of convertible securities (as a	Locl	nber of ked in es (XII)	Shar pledg other	ged or rwise mbered	Number of equity shares held in	Sub-categ	gorization of	of shares	
(I) (I (I) (I (A) P	(II)		Outstanding Warrants (Xi)	securities and No. Of Warrants (Xi) (a)	percentage of diluted share capital) (XI)=	No. (a)	As a % of total Shares held (b)	No. (a)	As a % of total Shares held (b)	dematerialized form (XIV)	Sub- category (i)	Sub- category (ii)	Sub- category (iii)	
(A)	Promoter & Promoter Group				36.92					8186468				
(B)	Public				63.08					13799436	0	0	0	
(C)	Non Promoter- Non Public													
(C1)	Shares underlying DRs													
(C2)	Shares held by Employee Trusts													
	Total				100					21985904	0	0	0	

			No. of fully	No. Of		Total nos.	Shareholding as a	Number of Voting Rights held in eac class of securities (IX)			
Sr.	Category & Name of the Shareholders (I)	Nos. Of shareholders	paid up equity	Partly paid-up equity	No. Of shares underlying Depository	shares held (VII) =	% of total no. of shares (calculated as per SCRR,	No of Voting (XIV) Rights			Total as a % of
		(III)	shares held (IV)	shares held (V)	Receipts (VI)	(IV)+(V)+ (VI)	1957) (VIII) As a % of (A+B+C2)	ng as a no. of culated IPAS a ++C2) class of securities (IX) No of Voting (XIV) Rights Class eg: g:y Class eg:y 7596468 7596460 590000 590000 8186468 8186460 8186468 8186460 330247 330247 1293 1293 331540 331540 1137226 1137220	Total	Total Voting rights	
А	Table II - Statement she	owing sharehole	ding pattern of	f the Promo	oter and Promote	r Group	•	·			•
(1)	Indian										
(a)	Individuals/Hindu undivided Family	11	7596468			7596468	34.26	7596468		7596468	34.26
(d)	Any Other (specify)	1	590000			590000	2.66	590000		590000	2.66
Sub-Total (A)(1)		12	8186468			8186468	36.92	8186468		8186468	36.92
(2)	Foreign										
Total Shareholding of Promoter and Promoter Group (A)=(A)(1)+(A) (2)		12	8186468			8186468	36.92	8186468		8186468	36.92
В	Table III - Statement sh	nowing shareho	lding pattern o	of the Publi	c shareholder						
(1)	Institutions (Domestic)										
(a)	Mutual Funds	2	330247			330247	1.49	330247		330247	1.49
(j)	Other Financial Institutions	1	1293			1293	0.01	1293		1293	0.01
Sub-Total (B)(1)		3	331540			331540	1.5	331540		331540	1.5
(2)	Institutions (Foreign)										
(e)	Foreign Portfolio Investors Category II	20	1137226			1137226	5.13	1137226		1137226	5.13
Sub-Total (B)(2)		20	1137226			1137226	5.13	1137226		1137226	5.13
(3)	Central Government / S	State Governme	ent(s)								
(4)	Non-institutions	1	•	1	1	1		1	-		
(f)	Investor Education and Protection Fund (IEPF)	1	194714			194714	0.88	194714		194714	0.88
(g)	Resident Individuals holding nominal share capital up to Rs. 2 lakhs	17808	4876051			4876051	21.99	4876051		4876051	21.99
(h)	Resident Individuals holding nominal	2	240002			240002	1.08	240002		240002	1.08

	share capital in excess of Rs. 2 lakhs										
(i)	Non Resident Indians (NRIs)	382	225304			225304	1.02	225304		225304	1.02
(1)	Bodies Corporate	157	6799664			6799664	30.67	6799664		6799664	30.67
(m)	Any Other (specify)	165	179614			179614	0.81	179614		179614	0.81
Sub-Total (B)(4)		18515	12515349			12515349	56.45	12515349		12515349	56.45
Total Public Shareholding (B)=(B)(1)+(B) (2)+(B)(3)+(B) (4)		18538	13984115			13984115	63.08	13984115		13984115	63.08
С	Table IV - Statement showing shareholding pattern of the Non Promoter- Non Public shareholder										
Total (A+B+C2)		18550	22170583			22170583	100	22170583		22170583	100
Total (A+B+C)		18550	22170583			22170583	100	22170583		22170583	100

	Ta	ble II - State	ment showing	shareholding pat	ttern	of the F	Prom	oter and	Promoter Gro	up		
Sr.	No. Of Shares Underlying	No. of Shares Underlying	No. Of Shares Underlying Outstanding convertible	Shareholding , as a % assuming full conversion of convertible securities (as a	Locl	nber of ked in es (XII)	Shar pled othe	ged or rwise Imbered	Number of equity shares held in	Sub-categorization of shares		
	Outstanding convertible securities (X)	Outstanding Warrants (Xi)	securities and No. Of Warrants (Xi) (a)	percentage of diluted share capital) (XI)= (VII)+(X) As a % of (A+B+C2)	No. (a)	As a % of total Shares held (b)	No. (a)	As a % of total Shares held (b)	dematerialized form (XIV)	Sub- category (i)	Sub- category (ii)	Sub- category (iii)
А	Table II - State	II - Statement showing shareholding pattern of the Promoter and Promoter Group									1	1
(1)	Indian											
(a)				34.26					7596468	1		
(d)				2.66					590000	1		
Sub-Total (A) (1)				36.92					8186468			
(2)	Foreign	•		•	•		•			1		
Total Shareholding of Promoter and Promoter Group (A)=(A) (1)+(A)(2)				36.92					8186468	-		
В	Table III - Stat	ement showing	shareholding pat	ttern of the Public sh	areho	lder		1	I			
(1)	Institutions (D	omestic)								1		
(a)				1.49					330247	0	0	0
(j)				0.01					1293	0	0	0
Sub-Total (B) (1)				1.5					331540	0	0	0
(2)	Institutions (Fo	oreign)		•	•		-	•			•	
(e)				5.13					1137226	0	0	0
Sub-Total (B) (2)				5.13					1137226	0	0	0
(3)	Central Govern	nment / State G	overnment(s)									
(4)	Non-institution	ns]		
(f)				0.88					194714	0	0	0
(g)				21.99					4698372	0	0	0

(h)				1.08					240002	0	0	0
(i)				1.02					225304	0	0	0
(1)				30.67					6792664	0	0	0
(m)				0.81					179614	0	0	0
Sub-Total (B) (4)				56.45					12330670	0	0	0
Total Public Shareholding (B)=(B)(1)+ (B)(2)+(B)(3)+ (B)(4)				63.08					13799436	0	0	0
С	Table IV - State	ement showing	shareholding pat	tern of the Non Pron	noter-	Non Pub	lic sha	areholder				
Total (A+B+C2)				100					21985904			
Total (A+B+C)				100					21985904			

Searial No.	1	2	3	4	5	6	7
Name of the Shareholders (I)	SIVALINGA PRASAD VASIREDDI	VANGAL HARRIMAN	VASIREDDI VEERABHADRA PRASAD	HARITA VASIREDDI	PRAVEENA VASIREDDI	SUJANI VASIREDDI	SIREESH CHANDRA VUNGAL
PAN (II)	ABHPV1121F	AAAPH4962Q	ABHPV1123H	ABVPV2638P	ADOPV6241K	ADWPV6239P	ABDPS353
No. of fully paid up equity shares held (IV)	2598525	1777893	1463515	167964	1102535	87542	113055
No. Of Partly paid- up equity shares held (V)							
No. Of shares underlying Depository Receipts (VI)							
Total nos. shares held (VII) = (IV)+ (V)+ (VI)	2598525	1777893	1463515	167964	1102535	87542	113055
Shareholding as a % of total no. of shares (calculated as per SCRR, 1957) (VIII) As a % of (A+B+C2)	11.72	8.02	6.6	0.76	4.97	0.39	0.51
Number of Voting	Rights held in each	class of securities (I)	ζ)	L	1	1	1
Class eg:X	2598525	1777893	1463515	167964	1102535	87542	113055
Class eg:y							
Total	2598525	1777893	1463515	167964	1102535	87542	113055
Total as a % of Total Voting rights	11.72	8.02	6.6	0.76	4.97	0.39	0.51
No. Of Shares Underlying Outstanding convertible securities (X)							
No. of Shares Underlying Outstanding Warrants (Xi)							
No. Of Shares Underlying Outstanding convertible securities and No.							

7
SIREESH CHANDRA VUNGAL
ABDPS3533J
113055
113055
0.51
113055
113055
0.51

Of Warrants (Xi) (a)							
Shareholding , as a % assuming full conversion of convertible securities (as a percentage of diluted share capital) (XI)= (VII)+(Xi)(a) As a % of (A+B+C2)	11.72	8.02	6.6	0.76	4.97	0.39	0
Number of Locked	in shares (XII)	•			-		
No. (a)							
As a % of total Shares held (b)							
Number of Shares	pledged or otherwise	encumbered (XIII)			-		-
No. (a)							
As a % of total Shares held (b)							
Number of equity shares held in dematerialized form (XIV)	2598525	1777893	1463515	167964	1102535	87542	1
Reason for not pro-	viding PAN						
Reason for not providing PAN							
Shareholder type	Promoter	Promoter	Promoter	Promoter Group	Promoter Group	Promoter Group	P



		Individuals/I	Hindu undivided Fami	ly	
Searial No.	8	9	10	11	
Name of the Shareholders (I)	SWARNA LATHA VASIREDDI	SUDHESHNA VUNGAL	VUNGAL RAJESWARI	RAJYA LAKSHMI VASIREDDI	Clic
PAN (II)	ABHPV1119M	ACXPV7293H	AACPR0836P	AJBPR5715K	Tota
No. of fully paid up equity shares held (IV)	101535	100879	80725	2300	7596
No. Of Partly paid- up equity shares held (V)					
No. Of shares underlying Depository Receipts (VI)					
Total nos. shares held (VII) = (IV) + (V)+ (VI)	101535	100879	80725	2300	7596
Shareholding as a % of total no. of shares (calculated as per SCRR, 1957) (VIII) As a % of (A+B+C2)	0.46	0.46	0.36	0.01	34.2
Number of Voting	Rights held in each class of sec	urities (IX)			
Class eg:X	101535	100879	80725	2300	7596
Class eg:y					
Total	101535	100879	80725	2300	7596
Total as a % of Total Voting rights	0.46	0.46	0.36	0.01	34.2
No. Of Shares Underlying Outstanding convertible securities (X)					
No. of Shares Underlying Outstanding Warrants (Xi)					
No. Of Shares Underlying Outstanding convertible securities and No. Of Warrants (Xi) (a)					

ick here to go ck
tal
96468
96468
.26
96468
96468
.26


Shareholding , as a % assuming full conversion of convertible securities (as a percentage of diluted share capital) (XI)= (VII)+(Xi)(a) As a % of (A+B+C2)	0.46	0.46	0.36	0.01	34.2
Number of Locked	in shares (XII)				
No. (a)					
As a % of total Shares held (b)					
Number of Shares	pledged or otherwise encumbered	(XIII)			
No. (a)					
As a % of total Shares held (b)					
Number of equity shares held in dematerialized form (XIV)	101535	100879	80725	2300	759
Reason for not prov	viding PAN				
Reason for not providing PAN					
Shareholder type	Promoter Group	Promoter Group	Promoter Group	Promoter Group	



	Any Other (specify)	
Searial No.	1	
Category	Bodies Corporate	Click here
Name of the Shareholders (I)	ANDHRA PRADESH INDUSTRIAL DEVELOPMENT CORPORATION LIMITED	
PAN (II)	AABCA7395Q	Total
No. of the Shareholders (I)	1	1
No. of fully paid up equity shares held (IV)	590000	590000
No. Of Partly paid- up equity shares held (V)		
No. Of shares underlying Depository Receipts (VI)		
Total nos. shares held (VII) = (IV)+ (V)+ (VI)	590000	590000
Shareholding as a % of total no. of shares (calculated as per SCRR, 1957) (VIII) As a % of (A+B+C2)	2.66	2.66
Number of Voting	Rights held in each class of securities (IX)	
Class eg: X	590000	590000
Class eg:y		
Total	590000	590000
Total as a % of Total Voting rights	2.66	2.66
No. Of Shares Underlying Outstanding convertible securities (X)		
No. of Shares Underlying Outstanding Warrants (Xi)		
No. Of Shares Underlying		



Outstanding convertible securities and No. Of Warrants (Xi) (a)		
Shareholding , as a % assuming full conversion of convertible securities (as a percentage of diluted share capital) (XI)= (VII)+(X) As a % of (A+B+C2)	2.66	2.66
Number of Locked	in shares (XII)	
No. (a)		
As a % of total Shares held (b)		
Number of Shares	pledged or otherwise encumbered (XIII)	
No. (a)		
As a % of total Shares held (b)		
Number of equity shares held in dematerialized form (XIV)	590000	590000
Reason for not prov	viding PAN	
Reason for not providing PAN		
Shareholder type	Promoter	



	Mutual Funds	
Searial No.	1	
Name of the Shareholders (I)	QUANT MUTUAL FUND - QUANT SMALL CAP FUND	Click here to go back
PAN (II)	AAATE0120D	Total
No. of fully paid up equity shares held (IV)	330152	330152
No. Of Partly paid- up equity shares held (V)		
No. Of shares underlying Depository Receipts (VI)		
Total nos. shares held (VII) = (IV)+ (V)+ (VI)	330152	330152
Shareholding as a % of total no. of shares (calculated as per SCRR, 1957) (VIII) As a % of (A+B+C2)	1.49	1.49
Number of Voting	Rights held in each class of securities (IX)	•
Class eg: X	330152	330152
Class eg:y		
Total	330152	330152
Total as a % of Total Voting rights	1.49	1.49
No. Of Shares Underlying Outstanding convertible securities (X)		
No. of Shares Underlying Outstanding Warrants (Xi)		
No. Of Shares Underlying Outstanding convertible securities and No. Of Warrants (Xi) (a)		



Shareholding , as a % assuming full conversion of convertible securities (as a percentage of diluted share capital) (XI)= (VII)+(X) As a % of (A+B+C2)	1.49	1.49		
Number of Locked	in shares (XII)			
No. (a)				
As a % of total Shares held (b)				
Number of equity shares held in dematerialized form (XIV)	330152	330152		
Reason for not prov	viding PAN			
Reason for not providing PAN				
Sub-categorization	Sub-categorization of shares			
Shareholding (No. of shares) under				
Sub-category (i)	0	0		
Sub-category (ii)	0	0		
Sub-category (iii)	0	0		


	Boo	dies Corporate	
Searial No.	1	2	
Name of the Shareholders (I)	EUROFINS ANALYTICAL SERVICES INDIA PVT LTD	LCGC CHROMATOGRAPHY SOLUTIONS PRIVATE LIMITED	Clio bac
PAN (II)	AACCE1862H	AAACL8122B	Tot
No. of fully paid up equity shares held (IV)	4403668	2083175	648
No. Of Partly paid- up equity shares held (V)			
No. Of shares underlying Depository Receipts (VI)			
Total nos. shares held (VII) = (IV)+ (V)+ (VI)	4403668	2083175	648
Shareholding as a % of total no. of shares (calculated as per SCRR, 1957) (VIII) As a % of (A+B+C2)	19.86	9.4	29.2
Number of Voting	Rights held in each class of securities (IX)		I
Class eg: X	4403668	2083175	648
Class eg:y			
Total	4403668	2083175	648
Total as a % of Total Voting rights	19.86	9.4	29.2
No. Of Shares Underlying Outstanding convertible securities (X)			
No. of Shares Underlying Outstanding Warrants (Xi)			
No. Of Shares Underlying Outstanding convertible securities and No. Of Warrants (Xi) (a)			

lick here to go ack
otal
486843
186843
9.26
10/010
186843
486843
9.26


Shareholding , as a % assuming full conversion of convertible securities (as a percentage of diluted share capital) (XI)= (VII)+(X) As a % of (A+B+C2)	19.86	9.4	29.2
Number of Locked	d in shares (XII)		
No. (a)			
As a % of total Shares held (b)			
Number of equity shares held in dematerialized form (XIV)	4403668	2083175	648
Reason for not pro	widing PAN	·	-
Reason for not providing PAN			
Sub-categorization	n of shares		
Shareholding (No.	of shares) under		
Sub-category (i)	0	0	0
Sub-category (ii)	0	0	0
Sub-category (iii)	0	0	0



Foreign Portfolio Category II			
Searial No.	1	2	
Name of the Shareholders (I)	CASSINI PARTNERS L.P. MANAGED BY HABROK CAPITAL MANAGEMENT LLP	BARCA GLOBAL MASTER FUND LP	Cli bac
PAN (II)	AAQFC6636C	AABAB8824B	Tot
No. of fully paid up equity shares held (IV)	244295	495065	739
No. Of Partly paid- up equity shares held (V)			
No. Of shares underlying Depository Receipts (VI)			
Total nos. shares held (VII) = (IV)+ (V)+ (VI)	244295	495065	739
Shareholding as a % of total no. of shares (calculated as per SCRR, 1957) (VIII) As a % of (A+B+C2)	1.1	2.23	3.3
Number of Voting	Rights held in each class of securities (IX)		-
Class eg: X	244295	495065	739
Class eg:y			
Total	244295	495065	739
Total as a % of Total Voting rights	1.1	2.23	3.3
No. of Shares Underlying Outstanding Warrants (Xi)			
No. Of Warrants (Xi)			
No. Of Shares Underlying Outstanding convertible securities and No. Of Warrants (Xi) (a)			
Shareholding , as a % assuming full	1.1	2.23	3.3




conversion of convertible securities (as a percentage of diluted share capital) (XI)= (VII)+(X) As a % of (A+B+C2)			
Number of Locked	l in shares (XII)		
No. (a)			
As a % of total Shares held (b)			
Number of equity shares held in dematerialized form (XIV)	244295	495065	73
Reason for not pro	viding PAN	•	
Reason for not providing PAN			
Sub-categorization	of shares		
Shareholding (No.	of shares) under		
Sub-category (i)	0	0	0
Sub-category (ii)	0	0	0
Sub-category (iii)	0	0	0



		Any Other (s	specify)		
Searial No.	1	2	3	4	
Category	Clearing Members	ESOP or ESOS or ESPS	HUF	Trusts	
Category / More than 1 percentage	Category	Category	Category	Category	
Name of the Shareholders (I)					Click here to go ba
PAN (II)					Total
No. of the Shareholders (I)	12	44	107	2	165
No. of fully paid up equity shares held (IV)	118477	35625	24472	1040	179614
No. Of Partly paid- up equity shares held (V)					
No. Of shares underlying Depository Receipts (VI)					
Total nos. shares held (VII) = (IV)+ (V)+ (VI)	118477	35625	24472	1040	179614
(V)+ (V1) Shareholding as a % of total no. of shares (calculated as per SCRR, 1957) (VIII) As a % of (A+B+C2) 0.53		0.16	0.11	0	0.8
Number of Voting	Rights held in each class of s	ecurities (IX)	·		·
Class eg: X	118477	35625	24472	1040	179614
Class eg:y					
Total	118477	35625	24472	1040	179614
Total as a % of Total Voting rights	0.53	0.16	0.11	0	0.8
No. Of Shares Underlying Outstanding convertible securities (X)					
No. of Shares Underlying Outstanding Warrants (Xi)					

back		

No. Of Shares Underlying Outstanding convertible securities and No. Of Warrants (Xi) (a)					
Shareholding , as a % assuming full conversion of convertible securities (as a percentage of diluted share capital) (XI)= (VII)+(X) As a % of (A+B+C2)	0.53	0.16	0.11	0	0.8
Number of Locked	in shares (XII)				
No. (a)					
As a % of total Shares held (b)					
Number of equity shares held in dematerialized form (XIV)	118477	35625	24472	1040	179614
Reason for not pro-	viding PAN				•
Reason for not providing PAN					
Sub-categorization	of shares		•		-
Shareholding (No.	of shares) under				
Sub-category (i)	0	0	0	0	0
Sub-category (ii) 0		0	0	0	0
Sub-category (iii)	0	0	0	0	0



	significant beneficial owners															
Sr. No.	Details of the SBO							Details of holding/ exercise of right of the SBO in the reporting company, whether direct or indirect*:				Date of				
					N 1.			Passport			Whether by virtue of:					creation / acquisition
	Name	PAN	Passport No. in case of a foreign national	Nationality	Nationality (Applicable in case of Any other is selected)	Name	PAN	No. in case of a foreign national	Nationality	Nationality (Applicable in case of Any other is selected)	Shares	Voting rights	Rights on distributable dividend or any other distribution	Exercise of control	Exercise of significant influence	of significant beneficial
1	Mr. Giles Martin		13DD88583	Any other	French	EUROFINS ANALYTICAL SERVICES INDIA PVT LTD	AACCE1862H		India		19.86	19.86		No	No	31-12-2009
	Total							Total:	19.86	19.86	0					